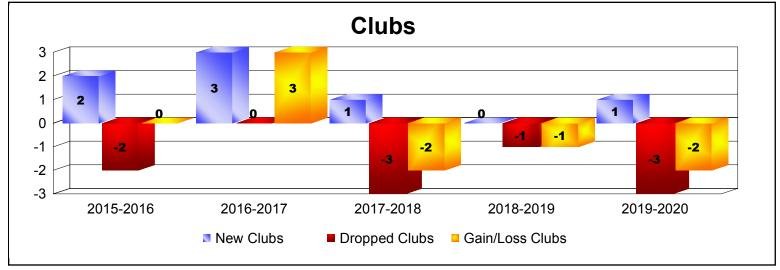
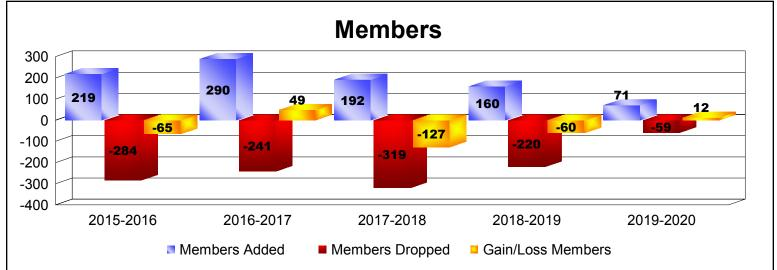
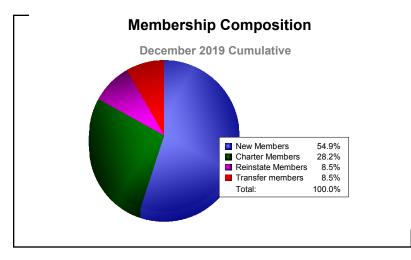
District 4 L5

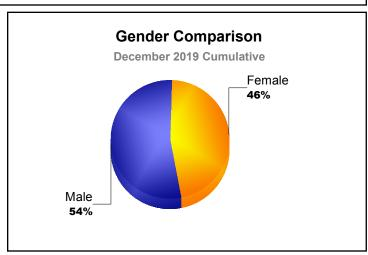
As of December 2019 Cumulative

Year	New Clubs	Dropped Clubs	Gain/ Loss Clubs	New Members	Charter Members	Reinstate Members	Transfer Members	Total Member Added	Total Members Dropped	Gain/ Loss Members
2015-2016	2	-2	0	148	52	7	12	219	-284	-65
2016-2017	3	0	3	189	77	8	16	290	-241	49
2017-2018	1	-3	-2	138	25	9	20	192	-319	-127
2018-2019	0	-1	-1	110	17	23	10	160	-220	-60
2019-2020	1	-3	-2	39	20	6	6	71	-59	12
Average	1	-2	0	125	38	11	13	186	-225	-38









MBR0065 Page 1 of 1 1/6/2020 4:35:16AM